

Utah Population Committee 2022 Population Estimates

Outline of content

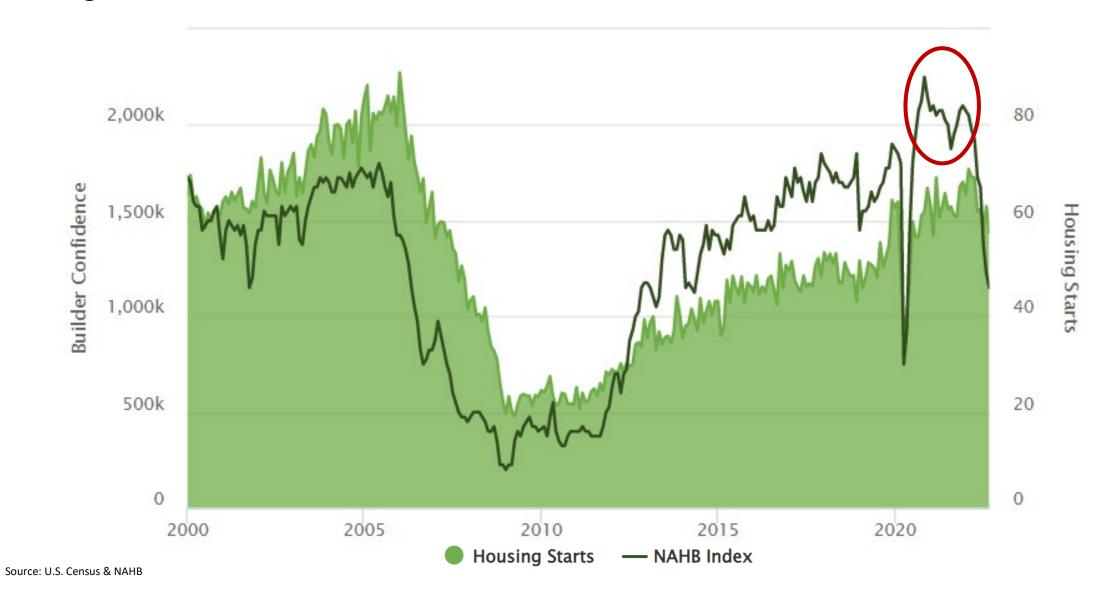
- Background on Utah Population Committee Estimates
- Highlights

Utah Population Committee Estimate Process

- Annual July 1 update
- Baseline of decennial census
- Using local data inputs
- Vital statistics + three methods



Housing Starts and NAHB Homebuilders Index, USA

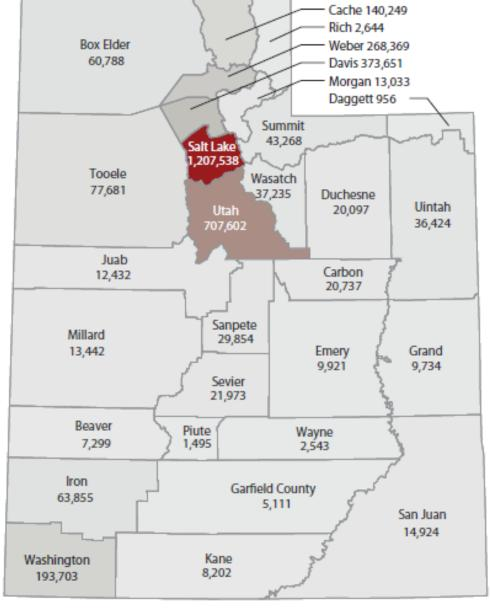


Data Highlights



Utah – 3,404,760

Population Estimates by County, July 1, 2022



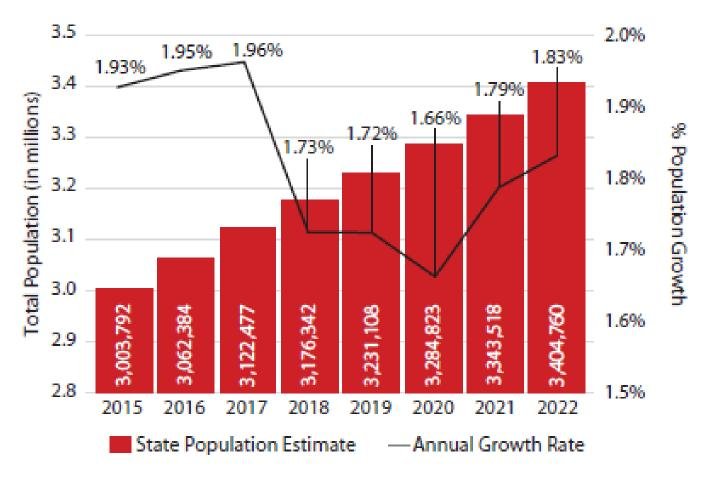
Source: Utah Population Committee, Kem C. Gardner Policy Institute



Utah Population Estimate (July 1, 2022)

3,404,760

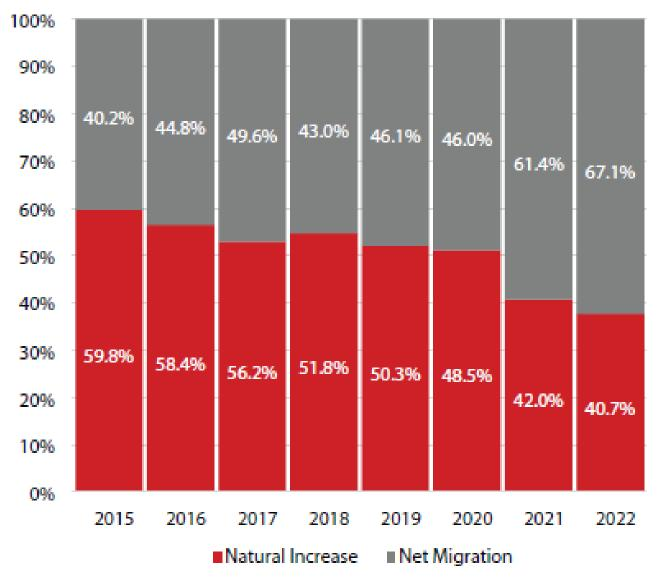
Figure 2: Utah's Population and Annual Growth Rates, 2015–2022



Source: Utah Population Committee, Kem C. Gardner Policy Institute



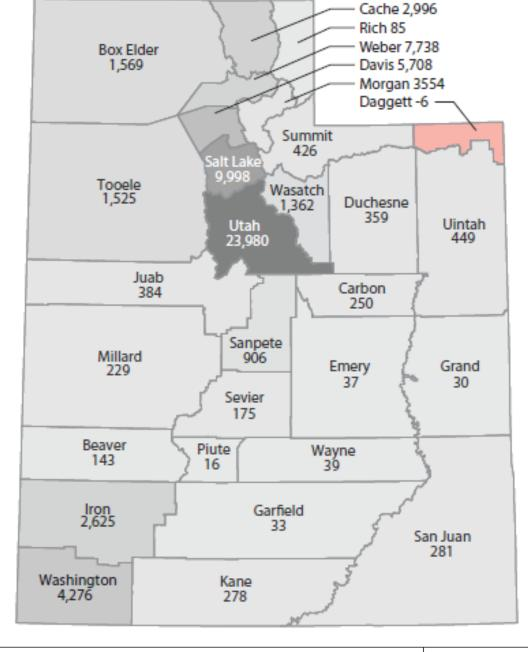
Components of Change in Utah, 2015-2022



Source: Utah Population Committee, Kem C. Gardner Policy Institute



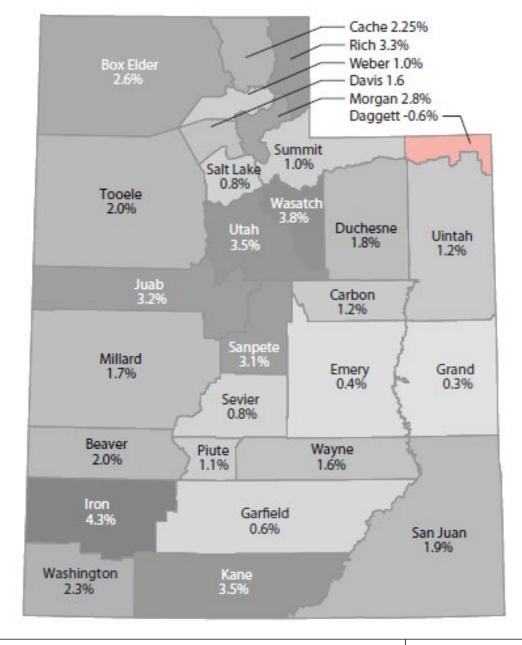
Absolute Change by County, 2021-2022



Source: Kem C. Gardner Policy Institute, 2020-2060 Projections



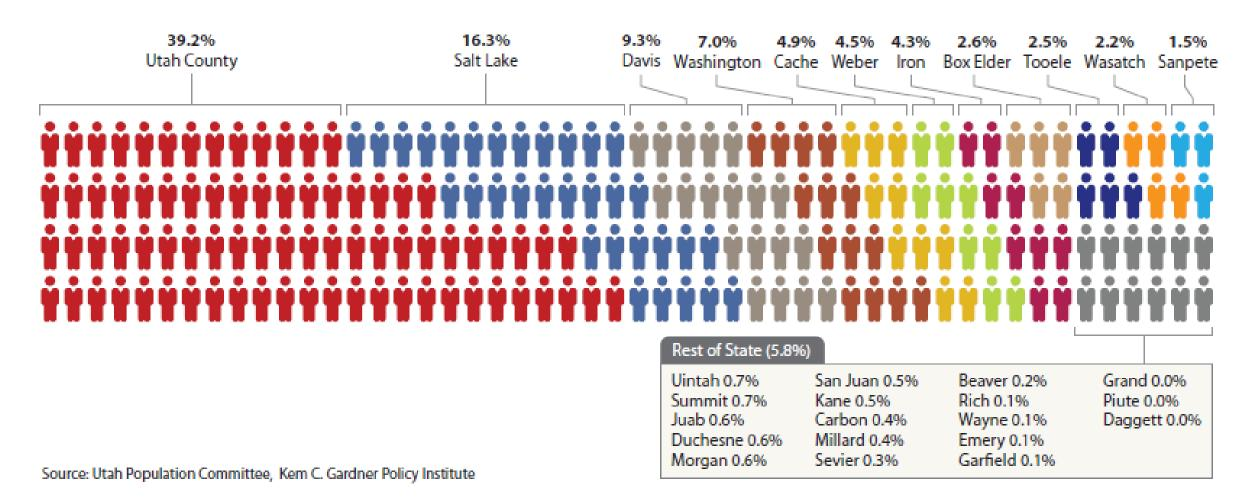
Percent Change by County, 2021-2022



Source: Kem C. Gardner Policy Institute, 2020-2060 Projections



County Share of Statewide Growth, 2022



Source: Kem C. Gardner Policy Institute, 2020-2060 Projections

Questions?

Additional content

Methodology



UPC estimation method

Vital Statistics

Natural Increase

Timing: Calendar Year

Births Deaths

Net Migration

School Enrollment

Timing: Fall 2022

Mid-level growth

37.5% Weight

IRS Exemptions

Timing: Calendar Year 2021

Lower growth

37.5% Weight

Housing Stock

Timing: Calendar Year 2021

Very high growth

25% Weight