# UTAH COAL COUNTRY STRIKE TEAM



DAVID ECCLES SCHOOL OF BUSINESS

INFORMED DECISIONS TM



# **The Utah Coal Country Problem**

### **Employment Change, 2008-2017**

$$+7\% +17\% -16\%$$

Source: Bureau of Labor Statistics

#### Other Measures of Economic Distress

- 1. Unemployment
- 2. Out-migration
- 3. Poverty

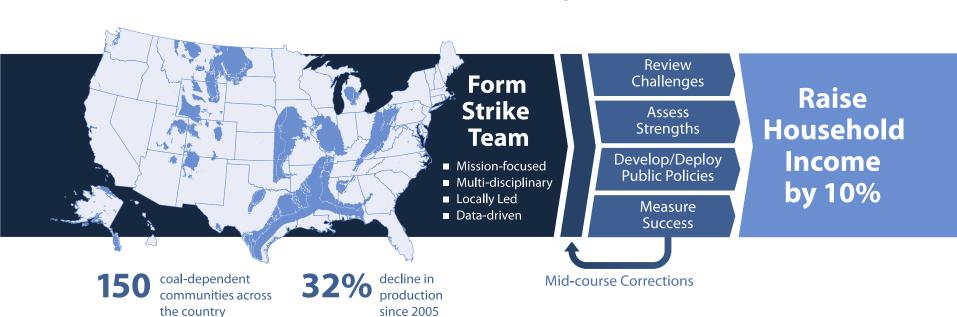
- 4. Housing
- 5. Opioid crisis



**Hunter Powerplant, Castle Dale, Utah** 

# **U.S. Coal Country Roadmap**

America's coal transition belongs to all of us.





**Coal Country Strike Team Meeting, Emery County, Utah** 

## **Utah Coal Country Assets/Strike Team Initiatives**

## **Assets**

- Great Location
- Exceptional Broadband
- Spectacular Natural Beauty
- Iconic Mining Town
- Public University



## **Initiatives**

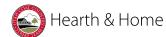
#### **Workforce Training/Jobs**



#### **Tourism Infrastructure**



#### **Housing Revitalization**



#### **Economic Development Support**



## **Strike Team Momentum**

#### **Major Milestones**

- \$500k appropriation
  Utah legislative support
- ✓ Business commitments
  Over two dozen business supporters
- Engaged community
  Support from approximately 70 elected officials, business leaders, and community/technical advisors
- ✓ Utah Congressional Delegation
  Meeting in Washington, DC with Sens. Romney and Lee
- ✓ Valued partnerships

  Silicon Slopes, Salt Lake Chamber, U.S. Rep. Curtis, and
  Utah Lt. Governor
- National attention
  Presentation at the National Association of Counties

#### **Current Supporters**







































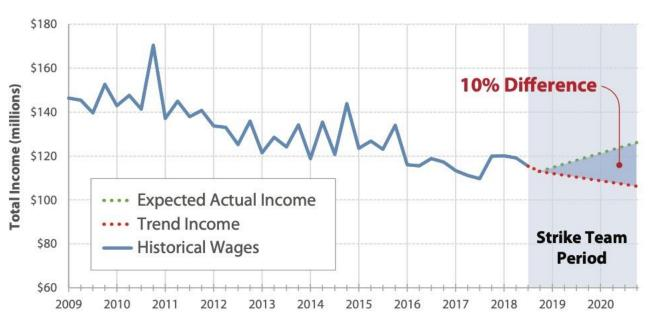






## **The American Dream Model**

*Actual Income Compared to Trend Income* 



Source: Kem C. Gardner Policy Institute

# **Strike Team Budget**

	PRI	PRIVATE			PUBLIC		
	Alliance for the American Dream	Other	Subtotal	State	Federal	Subtotal	TOTAL
Workforce Training/Jobs (Silicon Slopes East+)	\$800K	\$300	\$1.1M	\$500K	\$700K	\$1.2M	\$2.3M
Tourism Infrastructure (Red Rock Gateway)	\$100K	\$100K	\$200K	\$250K		\$250K	\$450K
Housing Revitalization (Hearth and Home)	\$100K	\$100K	\$200K	\$250K		\$250K	\$450K
Economic Development Support (Custom Incentives)		\$250K	\$250K		\$50K	\$50K	\$300K
Total	\$1.0M	\$750K	\$1.75M	\$1.0M	\$750K	\$1.75M	\$3.5M
* Detailed budget included in Executive Summary	1		1		1	1	

\* Detailed budget included in Executive Summary Source: Kem C. Gardner Policy Institute

**50/50 Public/Private Funding** 

2.5-1 Leverage of Alliance for the American Dream Funds



**America's Coal Transition Belongs to All of Us**